

EQUIA Forte[™] HT

Bulk fill glass hybrid restorative system

Cost-effective, long-term restorative alternative^{1,2}





Cost-effective, long term restorative alternative^{1,2}


Building on the success of EQUIA Forte, **EQUIA Forte HT** is a cost-effective, long-term restorative alternative^{1,2} with enhanced mechanical properties^{3,4} and sound marginal seal. Thanks to the Glass Hybrid technology, consisting of smaller and highly reactive glass particles and longer polyacrylic acid chains, **EQUIA Forte HT** displays advanced mechanical properties with improved flow and non-sticky handling. To complete the restorative system, the self-adhesive resin, EQUIA Forte Coat, protects the restoration from acid exposure and helps to maintain excellent wear resistance over time.⁴ This makes **EQUIA Forte HT** a versatile and durable restorative alternative^{1.5} for a wide range of indications in all patients.

- Long-term performance and cost-effectiveness^{1,2}
- Excellent biocompatibility⁶⁻⁸
- Your alternative for a wide range of situations

EQUIA Forte Coat

Working in synergy with EQUIA Forte HT Fill, the nano-filled, self-adhesive resin **EQUIA Forte COAT** features GC's single dispersion nanofiller and reinforced resin technologies, providing high wear resistance⁴ and a smooth & glossy touch to the restoration in just a few seconds.

- Strength and hardness³
- Wear resistance⁴
- Smooth and glossy surface

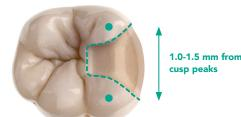




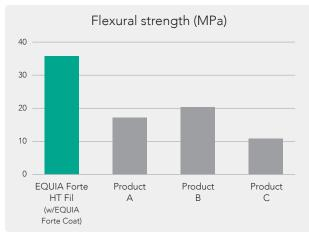
* SEM Pictures of EQUIA Forte HT Fil Restoration Magnification: X1000 Source: GCC R&D Data. Data on file available from info.australasia@gc.dental.

Strong & durable^{1,2,4,6,7}

Glass hybrid systems offer the strength of the latest innovative glasses combined with the wear resistance of a nano-filled coating. The unique synergy between the coating and the restorative material improves the durability⁷ and wear resistance of the restorations.⁴



EQUIA Forte HT is indicated for stress-bearing Class II cavities.

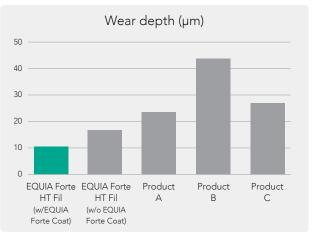


Source: Siena University, Italy by Prof. Marco Ferrari Data on file [ISO 20795: Flexural strength] available from info.australasia@gc.dental.

Long-term performance and cost-effectiveness^{1,2}

EQUIA Forte HT is a reliable system based on 5 years of clinical experience with EQUIA Forte. Results from a multicenter randomised clinical trial show that EQUIA Forte performs as good as composite after 5 years, with survival rate of 94.5%.⁸

Short chair time, less interventions needed over the years and similar performance as resin composites, these features make Glass Hybrids a cost-effective alternative according to several independent, long-term clinical studies.^{1,2}



Source: GC R&D, Japan, 2018. Data on file [in house test, bovine enamel, 300g load, 20000 cycles] available from info.australasia@gc.dental.



Eco-friendly

With 25% lower amount of plastic than the competition, GC capsules contribute to reduce the amount of CO_2 emission and empower dentists to contribute to green dentistry. Dental Advisor reports that "Equia Forte HT Fil capsule packaging has less total mass than the other products (...) making it the most efficient packaging design." ^{*DA}

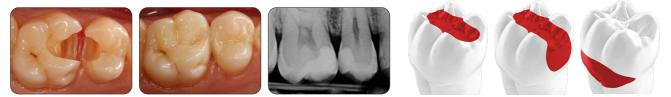


Fast & easy bulk placement

EQUIA Forte HT can be used in the partial caries excavation technique to create minimally invasive preparations. As no etching is used and the system relies on chemical adhesion, there is less risk of post-operative sensitivity⁶⁻⁸ – which also makes it a safe treatment solution.



EQUIA Forte HT, your best partner for posterior restorations.



Courtesy of Dr. Z Bilge Kütük, Turkey

Non -sticky

deliverv

Main indications for EQUIA Forte HT

wear resistance and exceptional marginal seal

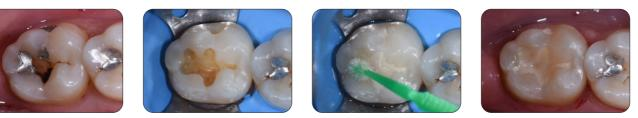
Excellent biocompatibility

EQUIA Forte HT exhibits a strong chemical bond to tooth providing exceptional marginal seal. Isolation is not needed as the bond strength is not compromised even in the presence of saliva. Since no etchant is used, there is virtually no post-operative sensitivity.⁶⁻⁸ Due to its hydrophilic nature and coefficient of thermal expansion similar to dentine, it is an excellent biocompatible material.

Your alternative for a wide range of situations!

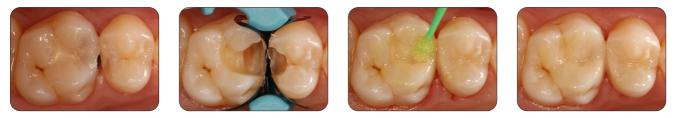
Amalgam replacement

Courtesy of Dr. Victor Cedillo Felix, USA



High caries risk patient

Courtesy of Dr. Zeynep Bilge Kütük, Turkey



Restoration of MIH affected teeth

Courtesy of Dr. Patrick Rouas, France



References:

- 1. Schwendicke, Falk et al. "Glass hybrid versus composite for non-carious cervical lesions: Survival, restoration quality and costs in randomized controlled trial after 3 years." Journal of dentistry vol. 110 (2021): 103689. doi:10.1016/j.jdent.2021.103689. https://pubmed.ncbi.nlm.nih.gov/33979577/
- 2. Gurgan S, Kutuk ZB, Ergin E, Ozlas SS, Cakir FY. Clinical performance of a glass ionomer restorative system: a 6-year evaluation. Clin Oral Investig 2017;21:2335-2343. https://pubmed.ncbi.nlm.nih.gov/28000039/
- Shahrooz S et al 2020. Mechanical and Optical Properties of a Novel Bulk Fill Glass Hybrid Restorative Dental Material. J Dent Res, Vol. 99 Spec Iss A: #3382. https://iadr.abstractarchives.com/abstract/20iags-3322102/mechanical-and-
- 4. Kutuk ZB e al 2019. Mechanical performance of a newly developed glass hybrid restorative in the restoration of large MO Class 2 cavities. Niger J Clin Pract. 2019 Jun;22(6):833-841. https://pubmed.ncbi.nlm.nih.gov/31187770/
- Kharma K, Zogheib T, Bhandi S, Mehanna C. Clinical Evaluation of Microhybrid Composite and Glass Ionomer Restorative Material in Permanent Teeth. J Contemp Dent Pract. 2018 Feb 1;19(2):226-232. https://pubmed.ncbi.nlm.nih.gov/29422475/
- Mushtaq U et al. Comparative evaluation of postoperative sensitivity following restoration of Class I lesions with different restorative materials: An In Vivo Study. J Contemp Dent Pract. 2021 June; 22(6): 650-654. https://www.thejcdp.com/doi/pdf/10.5005/jp-journals-10024-3085
- Basso M et al. 7 Years, Multicenter, Clinical Evaluation on 154 Permanent Restorations Made with a Glass Ionomer-based Restorative System. J Dent Res Vol 95 (Spec Iss B):0446. https://iadr.abstractarchives.com/abstract/16iags-2474719/7-years-multicentre-clinical-evaluation-on-154-permanent-restorations-made-with-a-glassionomer-based-restorative-system
- 8. Miletic I, et al. Five-year Performance of Glass-Hybrid and Nano-Hybrid Restoratives: Multi-Centre Clinical Trial. J Dent Res Vol 102 (Spec Iss C): 0363 ced-iadr2023.com/wp-content/uploads/2023/09/Abstract-book-01092023.pdf

EQUIA Forte[™] HT





EQUIA Forte[™] HT Fil Refill Contains: 50 EQUIA Forte[™] HT Capsules

(Powder 0.4g, Liquid 0.13g (0.10ml) per capsule). Shades: Assorted, A1, A2, A3, A3.5, B1, B2, B3,C4



EQUIA Forte[™] Coat Bottle Refill Contains: One EQUIA Forte[™] Coat (4ml) bottle



CAVITY CONDITIONER (GC) Contains: One (5.7ml) bottle



Contains: One capsule applier

PRODUCTS ON THIS PUBLICATION ARE NOT AVAILABLE FOR PURCHASE BY THE GENERAL PUBLIC. ALWAYS READ THE LABEL AND FOLLOW THE DIRECTIONS FOR USE.

GC Australasia Dental Pty Ltd 1753 Botany Road Banksmeadow NSW 2019 Australia Tel. +61 2 9301 8200 info.australasia@gc.dental https://www.gcaustralasia.com