



Natural beauty restored in one appointment





Natural beauty restored in one appointment

Initial LiSi Block: new lithium disilicate block for one appointment dentistry

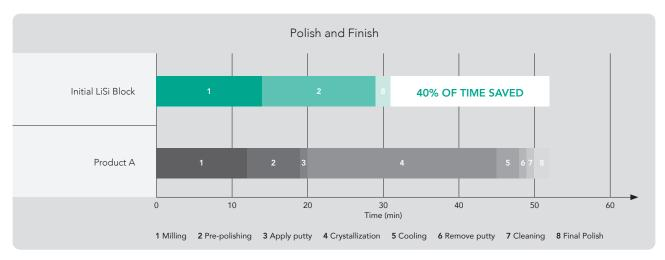
Initial LiSi Block is a **fully crystallized lithium disilicate block** that delivers optimal physical properties without firing.¹⁻⁶ This unique block features GC's proprietary **HDM** (High Density Micronization) **technology for CAD/CAM dentistry** to deliver high wear resistance, smooth margins and aesthetic final results.¹⁻⁶ This makes it an ideal, time saving solution for single visit chairside treatments.



- Save time, as no firing required
- Fully crystallized lithium disilicate
- Durable aesthetics & accurate margins⁸
- Natural opalescence

Just Mill, Polish and Place

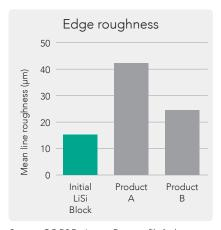
Initial LiSi Block can dramatically reduce process time: no need to fire, glaze, characterize and cool. This saves up to **40% in the time^** required to create your restorations, also reducing the chair time for you and your patient. You just need to mill, polish and place!



 $Source: GC\ R\&D,\ Japan,\ Data\ on\ file\ [in-house\ test]\ available\ from\ info. australasia@gc.dental.$

[^] Under testing conditions based on IFU.

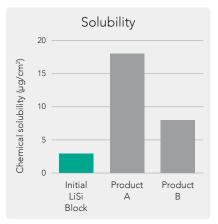
Durable aesthetics and smooth margins



Source: GC R&D, Japan, Data on file [edge stability was quantified after grinding using a 3D measuring microscope] available from info.australasia@gc.dental.



Source: GC R&D, Japan, Data on file [wear was quantified after 10,000 cycles, load 300gf with sintered antagonist HAp] available from info.australasia@gc.dental.

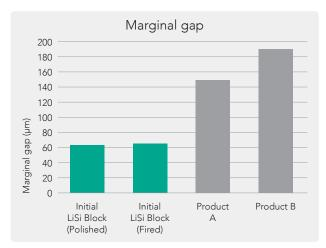


Source: GC R&D, Japan, Data on file [ISO 6872 (Dentistry-Ceramic materials): 2015 (80°C, 4vol% acetic acid aq) available from info.australasia@gc.dental.

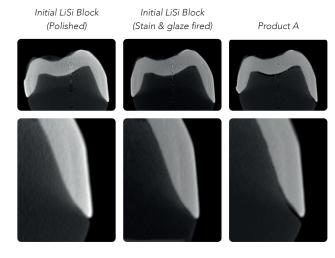
- Optimized acid and wear resistance to help preserve the aesthetics of your restorations over time. 1, 3, 4, 5
- Excellent edge stability for smooth margins.^{2, 6}

More accurate margins⁸

Being fully crystallized before milling, Initial LiSi Block can be milled with **smooth and accurate margins directly.** Alternatively, it can be fired after staining and maintain great marginal accuracy.



Source: GC R&D, Japan, Data on file [marginal gap was quantified by μ -CT system] available from info.australasia@gc.dental.



Initial LiSi Block restoration under direct and indirect light.

Natural opalescence

Initial LiSi Block is available in high translucency (HT) and low translucency (LT) and offers a natural opalescence in any light.

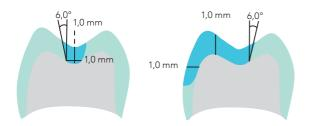
Choose your preferred finishing procedure



Images courtesy of Dr. Javier Tapia Guadix, Spain

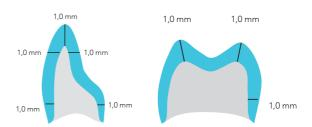
Superior gloss can be obtained in a few minutes by polishing only, and the restoration is then ready for luting.* For sophisticated aesthetic cases, remarkable results can be achieved with GC Initial Lustre Pastes ONE and Initial Spectrum Stains.*

Preparation guidelines



Inlays / Onlays

- Cavity wall angle: 6° with long axis
- Shoulder preparation



Full crowns

- Wall angle: 6~10°taper
- Deep chamfer or round chamfer preparation

Cement recommendation

Adhesive luting is recommended for Initial LiSi Block. Both G-CEM ONE and G-CEM LinkForce from GC can be used for any type of indications using Initial LiSi Block.



G-CEM ONE™ with Adhesive Enhancing Primer and G-Multi PRIMER



G-CEM ONE™ with G-Premio BOND and G-Multi PRIMER



G-CEM LinkForce®

Function meets aesthetics







Images courtesy of MDT Christian Hannker & Dr. Christian Lampson, Germany







Images courtesy of MDT Marco Muttone & Dr. Alessandro Iorio, Italy


HDM technology for CAD/CAM dentistry



In 2016, with Initial LiSi Press, GC introduced HDM (High Density Micronization) technology, which uses equally dispersed lithium disilicate microcrystals to fill the entire glass matrix rather than using traditional larger size crystals. The outstanding clinical performance of the HDM technology was shown in a randomized clinical trial after 4 years of service.⁷


To bring fast solutions for one appointment dentistry, GC has further developed HDM technology for CAD/CAM dentistry by optimizing the crystal size and glass matrix stiffness. Thanks to this new technology, good machinability, marginal integrity, polishability, and wear resistance are achieved at the same time. The result is a strong and easy-to-mill block that offers the same strength with or without firing.⁸

Conventional lithium disilicate (Product A)



Source: GC R&D, Japan. Data on file available from info.australasia@gc.dental.

HDM technology for CAD/CAM (Initial LiSi Block)



Biaxial flexural strength (MPa)

500

400

300

200

Initial LiSi
Block
(Polished)
(Stain & glaze fired)

Source: GC R&D, Japan, Data on file [ISO 6872 (Dentistry-Ceramic materials): 2015] available from info.australasia@gc.dental.

Improved glass matrix stiffness for high mechanical strength

Smaller crystal for easy milling and high wear resistance

Workflow



Prepare



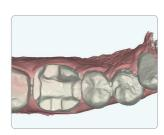
Polish or characterize



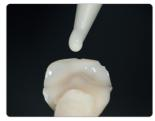
Scan



Condition



Design



Cement





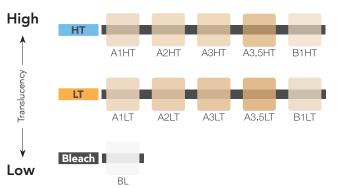
Mill



Final result







Initial LiSi Block CEREC mandrel, size 14, refill of 5 blocks

Shade

Initial LiSi Block 14 CEREC A1 HT

Initial LiSi Block 14 CEREC A2 HT

Initial LiSi Block 14 CEREC A3 HT

Initial LiSi Block 14 CEREC A3.5 HT

Initial LiSi Block 14 CEREC B1 HT

Initial LiSi Block 14 CEREC A1 LT

Initial LiSi Block 14 CEREC A2 LT

Initial LiSi Block 14 CEREC A3 LT

Initial IiSI BLock 14 CEREC A3.5 LT

Initial LiSi Block 14 CEREC B1 LT

Initial LiSi Block 14 CEREC BL

- 1. Hoshino T, Matsudate Y, Sasaki K (2020). Wear resistance of CAD/CAM glass ceramic blocks. J Dent Res 99 (Spec Iss A):1823, (https://iadr.abstractarchives.com/abstract/20iags-3294486/wear-resistance-of-cadcam-glass-ceramic-blocks).
- Kato K et al. (2020). Edge Chipping Resistance of Glass Ceramic Block for CAD/CAM. J Dent Res 99 (Spec Iss A):0083, (https://iadr.abstractarchives.com/abstract/20iags-3315704/edge-chipping-resistance-of-glass-ceramic-block-for-cadcam).
- 3. Kariya S, Azuma T, Fusejima F (2020). Wear Resistance of Novel Machinable Glass Ceramics. J Dent Res 99 (Spec Iss B):1 (https://iadr.abstractarchives.com/abstract/jadr2020-3000018/wear-resistance-of-novel-machinable-glass-ceramics)
- 4. Hoshino T, Matsudate Y, Sasaki K (2019). Chemical durability of CAD/CAM glass-ceramic blocks. J Dent Res 98 (Spec Iss A):0100, (https://iadr.abstractarchives.com/abstract/19iags-3168964/chemical-durability-of-cadcam-glass-ceramic-blocks).
- 5. Kojima K et al. (2019). Wear properties of lithium silicate glass ceramic block for CAD/CAM. J Dent Res 98 (Spec Iss A): 1259, (https://iadr.abstractarchives.com/abstract/19iags-3178759/wear-properties-of-lithium-silicate-glass-ceramic-block-for-cadcam).
- 6. Akiyama S et al. (2019). Edge-Stability of the Novel Lithium Disilicate Glass-Ceramic Block for CAD/CAM. J Dent Res 98 (Spec Iss A): 0097, (https://iadr.abstractarchives.com/abstract/ced-iadr2019-3223282/edge-stability-of-the-novel-lithium-disilicate-glass-ceramic-block-for-cadcam).
- 7. Cagidiaco EF, Sorrentino R, Pontoriero D, Ferrari M (2020). A randomized controlled clinical trial on two types of lithium disilicate partial crowns. Am J Dent. 33(6):291-295. https://pubmed.ncbi.nlm.nih.gov/33439557/
- 8. GC R&D, Japan, Data on file [marginal gap was quantified by μ-X ray CT system] available from info.australasia@gc.dental.

Related products







G-CEM Veneer



DIAPOLISHER PASTE



Initial IQ Lustre Pastes ONE

PRODUCTS ON THIS PUBLICATION ARE NOT AVAILABLE FOR PURCHASE BY THE GENERAL PUBLIC. ALWAYS READ THE LABEL AND FOLLOW THE DIRECTIONS FOR USE.

GC Australasia Dental Pty Ltd

1753 Botany Road Banksmeadow NSW 2019 Australia Tel. +61 2 9301 8200 info.australasia@gc.dental https://www.gcaustralasia.com